

Keypad with 12 **backlit** keys.

Indoors or outdoors, surface mounted, compact design.

Real-time updating.

Compatible with the new Mini RF GPRS V2 system.

Visual and audio **confirmation of opening** (Green LED and buzzer)

On the Intratone management site, you can:

- Create up to 80 codes which will open 1 to 2 doors
- Create time slots
- Define up to 2 open-access periods
- Check that your Mini RF GPRS system is V2.

Up to **2 keypads per module**, which will use the same codes.

SUMMARY

Dimensions and description	2
Keypad installation	4
Adding or replacing and additional keypad	5
Registration on the management site	6
Troubleshooting and FAQ	7
Certificate of compliance	8
Certificate of compliance	9

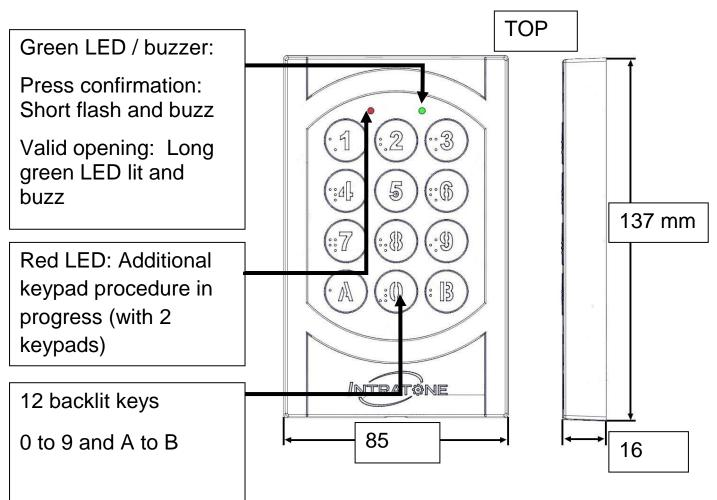
\wedge

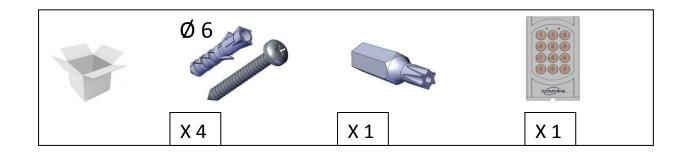
WARNINGS:

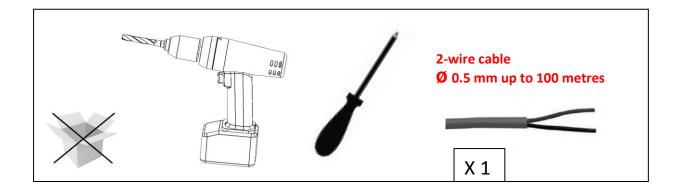
The Mini RF GPRS V2 unit is equipped with special voltagefree 1A relays for garage or carpark gates. To control an electric or magnet lock, it will be necessary to fit an additional 5A relay, not supplied.

Never connect directly to the 220V supply.

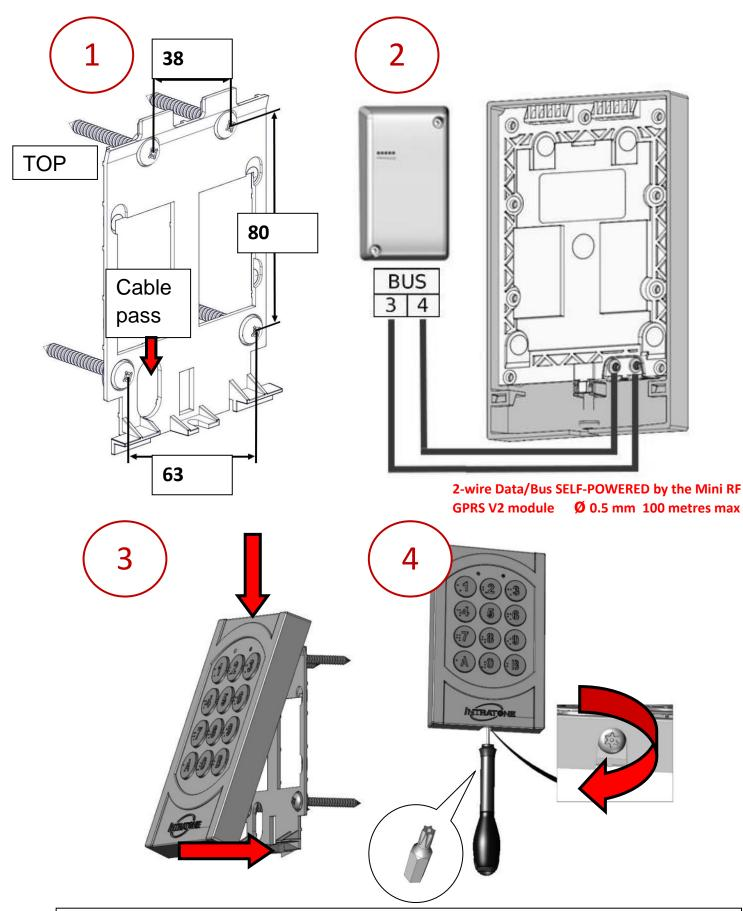
DIMENSIONS AND DESCRIPTION:








KEYPAD INSTALLATION:



The code 2580 will open relay 1 until the product is updated for the first

ADDING OR REPLACING AN ADDITIONAL KEYPAD:

2 keypads = same access points / same codes.



Switch the first keypad off and on again and enter this code:



Switch the **second keypad** off and on again and enter this code:

A 759 426 103 B 702

When the keypad is switched on, you have 1 minute to enter the code.



N.B. Nothing needs to be done on the management site. The new keypad will automatically operate in the same way as the previously registered one.

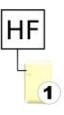
REGISTRATION ON THE MANAGEMENT SITE:



N.B. If installing an Intrabox kit, ref. 06-0130 GPRS+Keypad, go directly

to Step 3.

<u>Step 1</u>: Go to the residence icon **mathematical step 1**: Go to the residence icon **mathematical step 1**: Go to the residence icon **step 1**: Go to the res



Step 2: Click:

Coded keypad

Add

Image: Codes

Add

Step 3: You can now create your "Codes".

Step 4: After creating your codes, consider upgrading yourresidence.ResidencesUpdate

TROUBLESHOOTING AND FAQ

Problem	Things to check
Is the keypad compatible with all MINI RF GPRS modules?	It is only compatible with the V2 version of the MINI RF GPRS system. At the back of the GPRS module, the barcode should begin with 2078 or, on the management site, check that the GPRS has the "add" keypad button.
No back-lighting and no LED lit when a key is pressed	Is the GPRS switched on? Is the keypad connected to the 3/4 BUS? Is there a short-circuit on the bus?
I have installed 2 keypads, but neither of them are working. I am replacing one of the keypads.	Enter the code A 759 426 103 B 701 on one keypad and A 759 426 103 B 702 on the other.
My codes do not work	In the "Residences" tab, the update status is Click the "Update" button for your residence.

Operating guarantees:

- The keypad is guaranteed to work at temperatures of between -20°C and +70°C and in relative humidity that does not exceed 70%.
- The detachable casing must be fitted to protect the module against water damage.
- The top and bottom of this keypad are to be positioned as indicated in these instructions.
- Never connect directly to the 220V supply (out of guarantee)

End-of-life recycling of the product:



The keypad must not be disposed of with unsorted waste, but must be collected for recycling as Electrical and Electronic Waste.



CERTIFICATE OF CONFORMITY OF A RADIO-ELECTRIC DEVICE (R & TTE DIRECTIVE 1995/5/EC)

MANUFA	CTURER		
Name:	COGELEC SAS		
Adress:	370 rue du Maunit		
	85290 Mortagne sur Sèvre		
	FRANCE		
	Telephone: +33 (0)2 51 65 05 79	Fax : +33 (0)2 51 63 05 96	Email : info@cogelec.fr

IDENTIFICATION	OF THE DEVICE
Brand :	INTRATONE
Trade name :	CODED KEYPAD
Trade reference :	04-0107
Type :	Surface-mounted coded keypad with 12 backlit keys to be connected to the GPRS Mini HF Module by Intratone
Intended application :	Access control for apartment buildings

I, the undersigned, Roger LECLERC president of the company COGELEC Declare under my sole responsibility that the product described above is in compliance with the essential applicable requirements of Directive 1999/5/EC: - Article 3.1a (protection of health and safety of users): Electrical safety standard applied: EN 60950-1: 2006 EMF standard applied: EN 60950-1: 2008 and EN 50371 : 2002 - Article 3.1b (protection requirements regarding electromagnetic compatibility): EMC standard applied : EN 301 489-7 V1.3.1 - Article 3.2 (efficient use of the radio-electric spectrum to avoid harmful interference): Radio standard applied: EN301 511 V12.0.0 and EN 302 291-1 V1.1.1 To this end, I declare that all radio tests have been performed.

Date :	04 Mai 2016	
Signature :	1.	
370 rue du Ma		
85290 Mortagi FRANCE	ae sur Sevre	
SAS with a capital of: 437	490€ N.A.F Code: 2630Z Siret number : 433 034 782 000 22	O-1MP-0099-E

 SAS with a capital of: 437 490€
 N.A.F Code: 26302
 Siret number : 433 034 782 000 22

 V233 - 5022 - AB
 Installation and Use of the Intratone Mini Keypad



CERTIFICATE OF CONFORMITY OF A RADIO-ELECTRIC DEVICE (R & TTE DIRECTIVE 1995/5/EC)

MANUFA	CTURER		
Name:	COGELEC SAS		
Adress:	370 rue du Maunit		
	85290 Mortagne sur Sèvre		
	FRANCE		
	Telephone: +33 (0)2 51 65 05 79	Fax : +33 (0)2 51 63 05 96	Email: info@cogelec.fr

IDENTIFICATION (DF THE DEVICE		
Brand :	INTRATONE		
Trade name :	GRPS Mini HF Module		
Trade reference :	17-0104		
Type :	GPRS and UHF (868Mhz) network communication module		
Intended application :	Access control for apartment buildings		
Declare under my sole res	Roger LECLERC president of the company COGELEC ponsibility that the product described above is in compliance with the rements of Directive 1999/5/EC: with and safety of users):		
Electrical	safety standard applied: EN 60950-1: 2006		

 EMF standard applied:
 EN 62311 : 2008 and EN 50371 : 2002

 - Article 3.1b (protection requirements regarding electromagnetic compatibility):
 EMC standard applied : EN 301 489-7 V1.3.1 and EN 301 489-3 V1.6.1

 - Article 3.2 (efficient use of the radio-electric spectrum to avoid harmful interference):
 Radio standard applied: EN301 511 V12.0.0, EN 302 291-1 V1.1.1 and EN 300 220-2 V2.4.1

To this end, I declare that all radio tests have been performed.

Date :

Signature :

370 rue du Maunit 85290 Mortagne sur Sévre FRANCE

SAS with a capital of: 437 490€ N.A.F Code: 2630Z Siret number : 433 034 782 000 22 V233 – 5022 – AB Installation and Use of the Intratone Mini Keypad

04 Mai 2016

